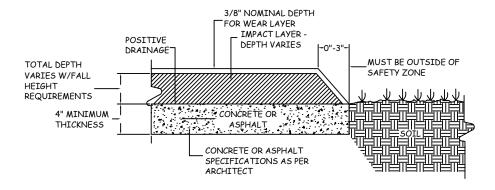
NO FAULT SAFETY SURFACE DETAIL SHEET "A" CONCRETE BASE ADJACENT TO SOIL

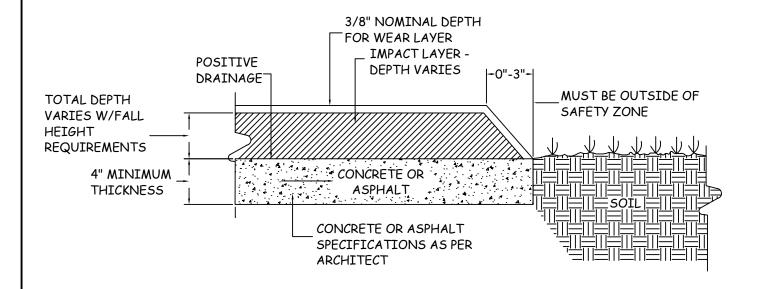


NOT TO SCALE

NOTES

Transition zone varies with depth changes

NO FAULT SAFETY SURFACE DETAIL SHEET "A" CONCRETE BASE ADJACENT TO SOIL



NOT TO SCALE

NOTES

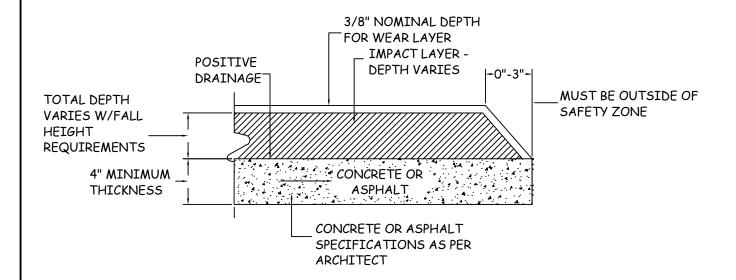
Transition zone varies with depth changes

DISCLAIMER:

No Fault Sport Group LLC reserves the right to modify these edge details at anytime. It is the responsibility of the owner/architect/general contractor to verify the validity of these details.



NO FAULT SAFETY SURFACE DETAIL SHEET "A" CONCRETE BASE ADJACENT TO SOIL



NOT TO SCALE

NOTES

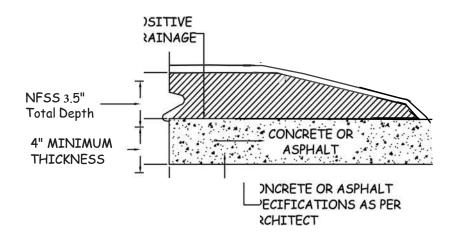
Transition zone varies with depth changes

DISCLAIMER:

No Fault Sport Group LLC reserves the right to modify these edge details at anytime. It is the responsibility of the owner/architect/general contractor to verify the validity of these details.



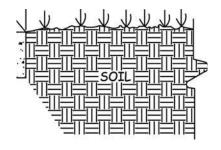
NO FAULT SAFETY SURFACE Edge Detail - Tapered and Sloped Detail A-1



NOT TO SCALE

NOTES

Transition zone varies with depth changes

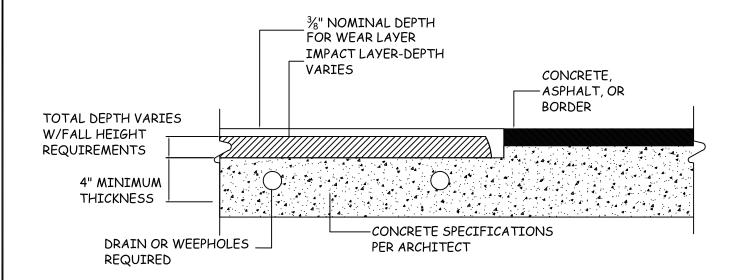


DISCLAIMER:

No Fault Sport Group LLC reserves the right to modify these edge details at anytime. It is the responsibility of the owner/architect/general contractor to verify the validity of these details.



NO FAULT SAFETY SURFACE DETAIL SHEET "B" RECESSED BASE ADJACENT TO CONCRETE EDGE



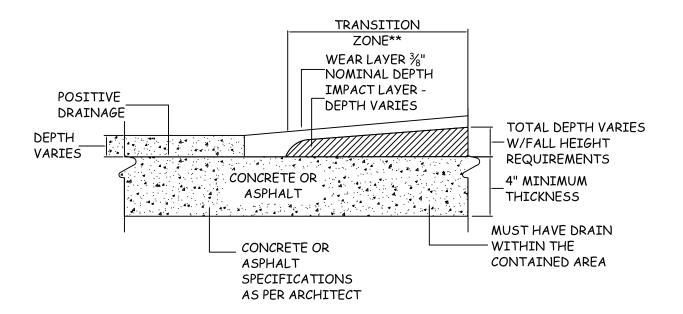
NOT TO SCALE

DISCLAIMER:

No Fault Sport Group LLC reserves the right to modify these edge details at anytime. It is the responsibility of the owner/architect/general contractor to verify the validity of these details.



NO FAULT SAFETY SURFACE DETAIL SHEET "C" CONCRETE BASE ADJACENT TO CONCRETE SIDEWALK



NOT TO SCALE

NOTES

Transition zone varies with depth change.

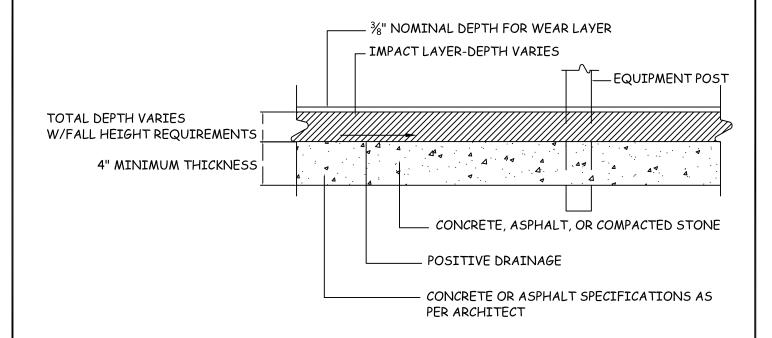
Transition zone shall have a 1:20 maximum slope to meet ADA requirements.

DISCLAIMER:

No Fault Sport Group LLC reserves the right to modify these edge details at anytime. It is the responsibility of the owner/architect/general contractor to verify the validity of these details.



NO FAULT SAFETY SURFACE DETAIL SHEET "D" NO FAULT SAFETY SURFACE AROUND EQUIPMENT POST



NOT TO SCALE

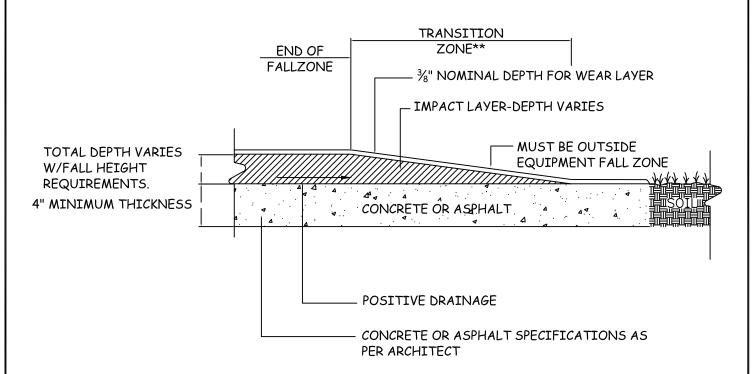
DISCLAIMER:

No Fault Sport Group LLC reserves the right to modify these edge details at anytime. It is the responsibility of the owner/architect/general contractor to verify the validity of these details.



NO FAULT SAFETY SURFACE DETAIL SHEET "E"

NO FAULT SAFETY SURFACE DEPTH FALL ZONE TRANSITION **DOWN TO 3/8" CAP ONLY OVER CONCRETE BASE ** ADJACENT TO GRASS EDGE



NOT TO SCALE

NOTES:

Transition zone varies with depth changes.

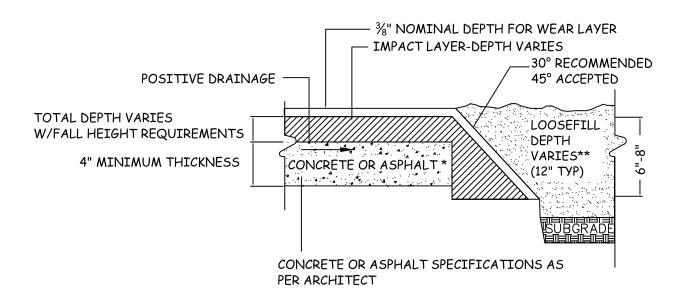
Transition zone shall have a 1:20 maximum slope to meet ADA requirements.

DISCLAIMER:

No Fault Sport Group LLC reserves the right to modify these edge details at anytime. It is the responsibility of the owner/architect/general contractor to verify the validity of these details.



NO FAULT SAFETY SURFACE DETAIL SHEET "F" SLOPED SOFT SHOULDER EDGE OVER CONCRETE BASE* ADJACENT TO LOOSE FILL**



NOT TO SCALE

NOTES:

Transition zone varies with depth changes.

Loose fill as per manufacturer recommendations to be installed after No Fault Safety Surface installation.

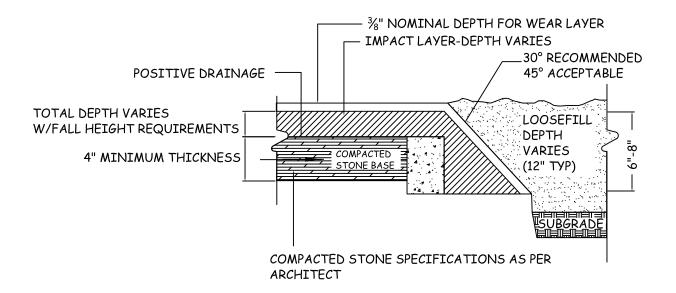
Soft edge details are not designed to meet ADA requirements.

DISCLAIMER:

No Fault Sport Group LLC reserves the right to modify these edge details at anytime. It is the responsibility of the owner/architect/general contractor to verify the validity of these details.



NO FAULT SAFETY SURFACING DETAIL SHEET "G" SLOPED SOFT SHOULDER EDGE OVER COMPACTED STONE ADJACENT TO LOOSE FILL



NOT TO SCALE

NOTES:

Loose fill as per manufacturer recommendations to be installed after No Fault Safety Surface installation.

Industry Standard for border 6"-8"; 4"-8" is acceptable.

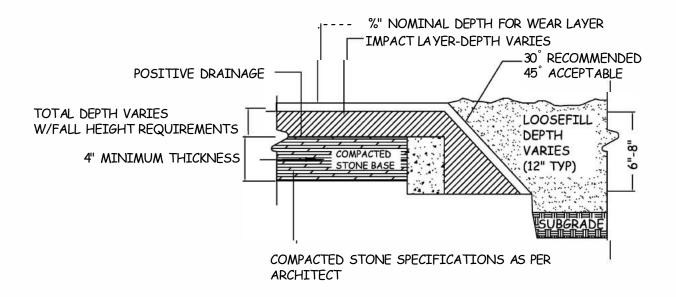
Soft edge details are not designed to meet ADA requirements.

DISCLAIMER:

No Fault Sport Group LLC reserves the right to modify these edge details at anytime. It is the responsibility of the owner/architect/general contractor to verify the validity of these details.

E: \No Fault\MASTER LOGO WITH TRADE MARK.JPG

NO FAULT SAFETY SURFACING DETAIL SHEET "G" SLOPED SOFT SHOULDER EDGE OVER CONCRETE BASE ADJACENT TO LOOSE FILL



NOT TO SCALE

NOTES: .

Loose fill as per manufacturer recommendations to be installed after No Fault Safety Surface installation.

Industry Standard for border $6^{11}-8^{11}$: $4^{11}-8^{11}$ is acceptable.

Soft edge details are not designed to meet ADA requirements.

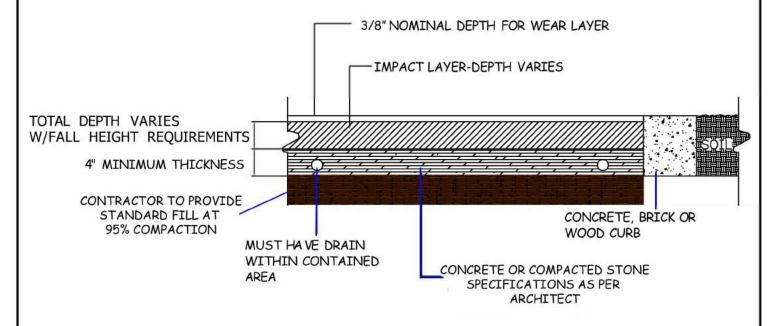
DISCLAIMER:

No Fault Sport Group LLC reserves the right to modify these edge details at anytime. It is the responsibility of the owner/architect/general contractor to verify the validity of these details.



NO FAULT SAFETY SURFACE DETAIL SHEET "H" FIXED BORDER ADJACENT TO GRASS EDGE

with compacted earth subgrade



NOT TO SCALE

NOTES:

For compacted stone bases, filter cloth can be laid on top of stone prior to installation of No Fault Safety Surfacing.

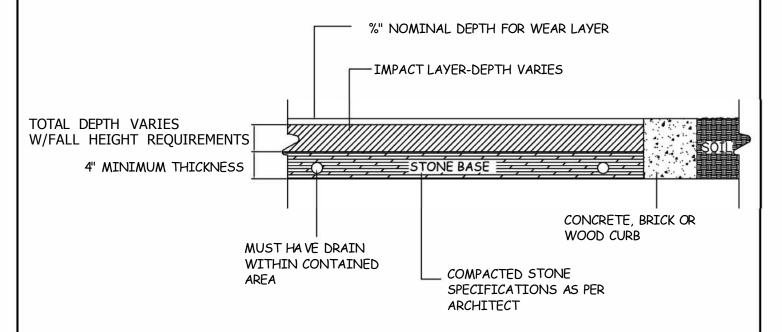
Industry Standard for border is 6" to 8"; 4" to 8" is acceptable.

DISCLAIMER:

No Fault Sport Group LLC reserves the right to modify these edge details at anytime. It is the responsibility of the owner/architect/general contractor to verify the validity of these details.



NO FAULT SAFETY SURFACE DETAIL SHEET "H" FIXED BORDER ADJACENT TO GRASS EDGE



NOT TO SCALE

NOTES:

For compacted stone bases, filter cloth can be laid on top of stone prior to installation of No Fault Safety Surfacing.

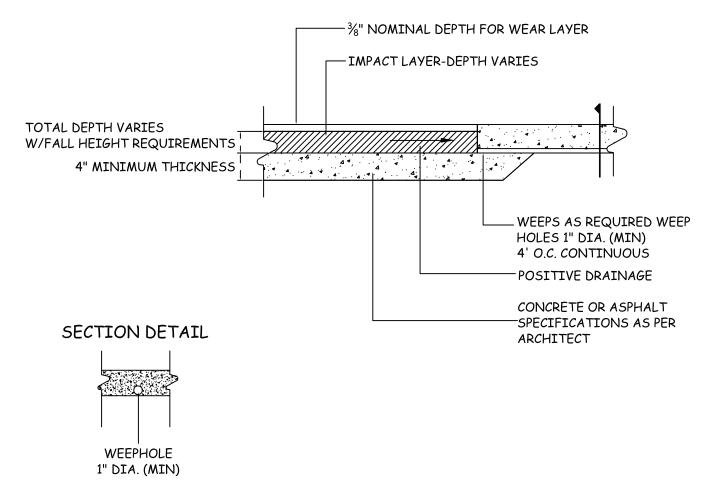
Industry Standard for border is 6" to 8"; 4" to 8" is acceptable.

DISCLAIMER:

No Fault Sport Group LLC reserves the right to modify these edge details at anytime. It is the responsibility of the owner/architect/general contractor to verify the validity of these details.



NO FAULT SAFETY SURFACE DETAIL SHEET "J" WEEPHOLE DETAIL



NOT TO SCALE

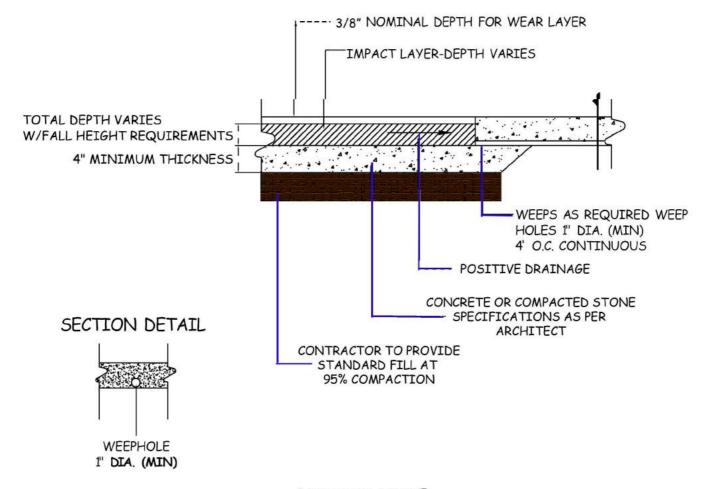
DISCLAIMER:

No Fault Sport Group LLC reserves the right to modify these edge details at anytime. It is the responsibility of the owner/architect/general contractor to verify the validity of these details.

E: \No Fault\MASTER LOGO WITH TRADE MARK.JPG

NO FAULT SAFETY SURFACE <u>DETAIL SHEET "J"</u> <u>WEEPHOLE DETAIL</u>

with compacted earth subgrade



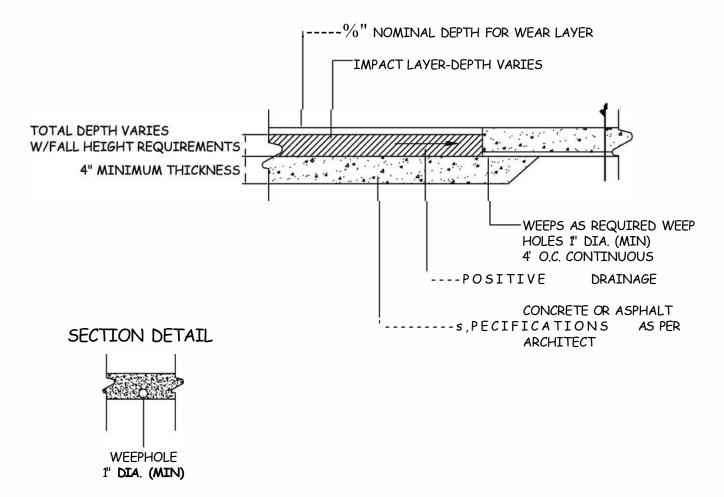
NOT TO SCALE

DISCLAIMER:

No Fault Sport Group LLC reserves the right to modify these edge details at anytime. It is the responsibility of the owner/architect/general contractor to verify the validity of these details.



NO FAULT SAFETY SURFACE DETAIL SHEET "J" WEEPHOLE DETAIL



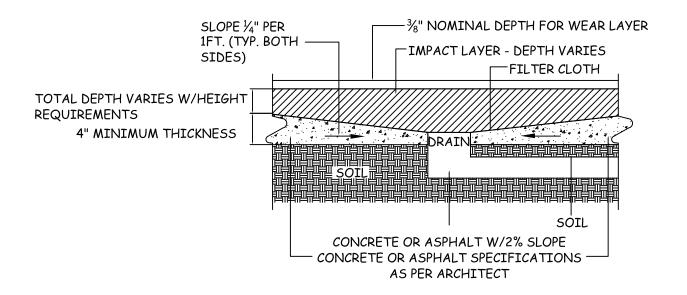
NOT TO SCALE

DISCLAIMER:

No Fault Sport Group LLC reserves the right to modify these edge details at anytime. It is the responsibility of the owner/architect/general contractor to verify the validity of these details.



NO FAULT SAFETY SURFACE DETAIL SHEET "K" TYPICAL DRAIN DETAIL



NOT TO SCALE

NOTES:

Drain should be flush with concrete.

Water applications excluded for asphalt base

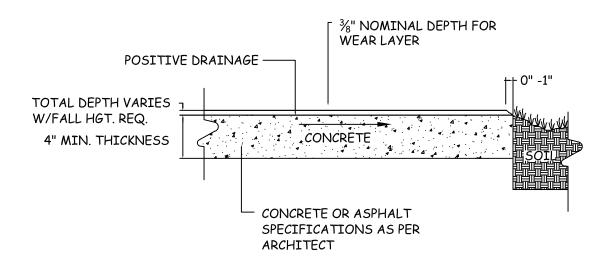
DISCLAIMER:

No Fault Sport Group LLC reserves the right to modify these edge details at anytime. It is the responsibility of the owner/architect/general contractor to verify the validity of these details.



NO FAULT SAFETY SURFACE DETAIL SHEET "L"

3/8" CAP ONLY OVER CONCRETE FOR WALKWAYS AND POOL DECKS



NOT TO SCALE

NOTES:

Transition zone varies with depth changes.

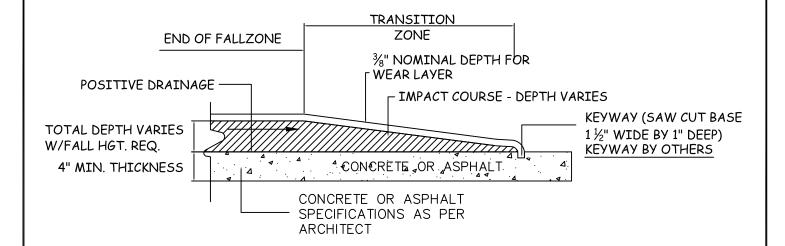
Transition zone shall have a 1:20 maximum slope to meet ADA requirements.

DISCLAIMER:

No Fault Sport Group LLC reserves the right to modify these edge details at anytime. It is the responsibility of the owner/architect/general contractor to verify the validity of these details.



NO FAULT SAFETY SURFACE DETAIL SHEET "M" KEY OVER NEW OR EXISTING BASE



NOT TO SCALE

NOTES:

Transition zone varies with depth changes.

Transition zone shall have a 1:20 maximum slope to meet ADA requirements

Transition zone must be outside fallzone.

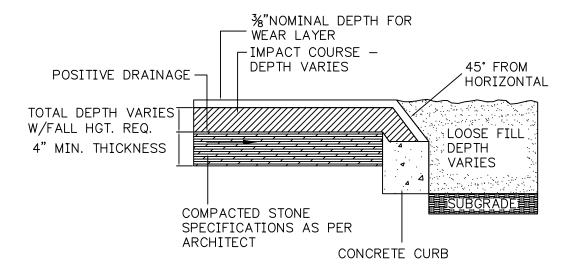
Water applications excluded for asphalt base.

DISCLAIMER:

No Fault Sport Group LLC reserves the right to modify these edge details at anytime. It is the responsibility of the owner/architect/general contractor to verify the validity of these details.



NO FAULT SAFETY SURFACE DETAIL SHEET "N-1" SOFT SHOULDER/CURB ADJACENT TO LOOSE FILL



NOT TO SCALE

NOTES:

Transition zone varies with depth changes. Loose fill as per manufacturer recommendations. To be installed after No Fault Safety Surface installation. Soft edge details are not meant to meet ADA requirements. Water applications excluded.

DISCLAIMER:

No Fault Sport Group LLC reserves the right to modify these edge details at anytime. It is the responsibility of the owner/architect/general contractor to verify the validity of these details.

